#### Relative Weight Estimates for a Variety of Informational Masking Studies

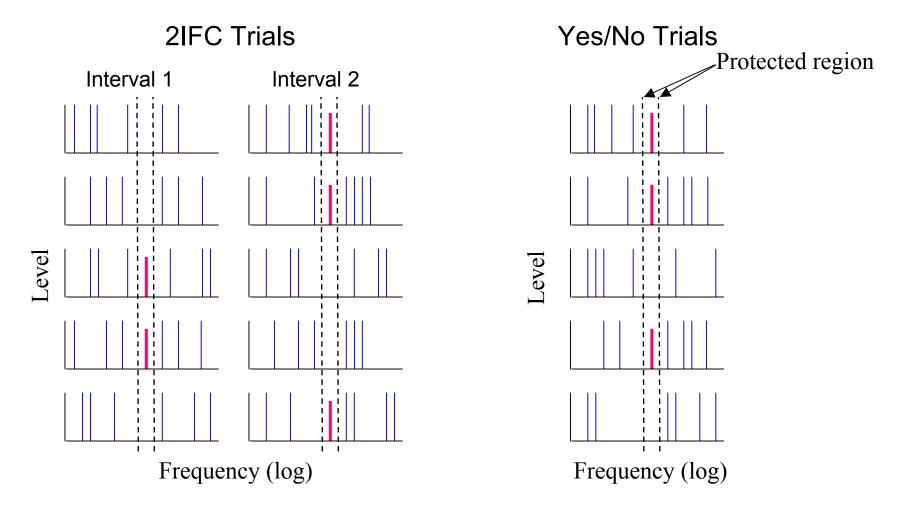
Virginia M Richards and Zhongzhou Tang

Department of Psychology University of Pennsylvania

Acknowledging the Assistance of Rong Huang, Fanfan Xiong and Bora Tuncman

Supported by NIH

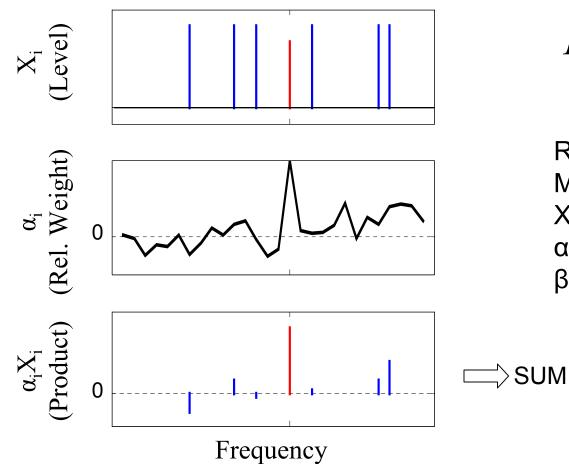
The detection of a tone added to random multi-tone maskers (introduced by Neff and Green in 1987)



#### **Basic Results**

- 1. There are large individual differences in thresholds, especially for small *N*s. Across observers, a range of 30-40 dB is typical.
- 2. Thresholds depend (often non-monotonically) on the number of components comprising the masker (N). Thresholds are largest for intermediate Ns ( $N=10\sim20$ )
- 3. Thresholds depend on context increases in uncertainty tend to increase thresholds.
- 4. Practice effects can be obtained across weeks of practice.

# One approach– Linear/Summation Model based on Power Spectra:



M $RV = \sum \alpha_i X_i + \beta$ i=1

RV: random variableM: number of channelsX: level in dBα: relative weight/contributionβ: bias

Basic Results: Rough Predictions of Linear/Summation Model

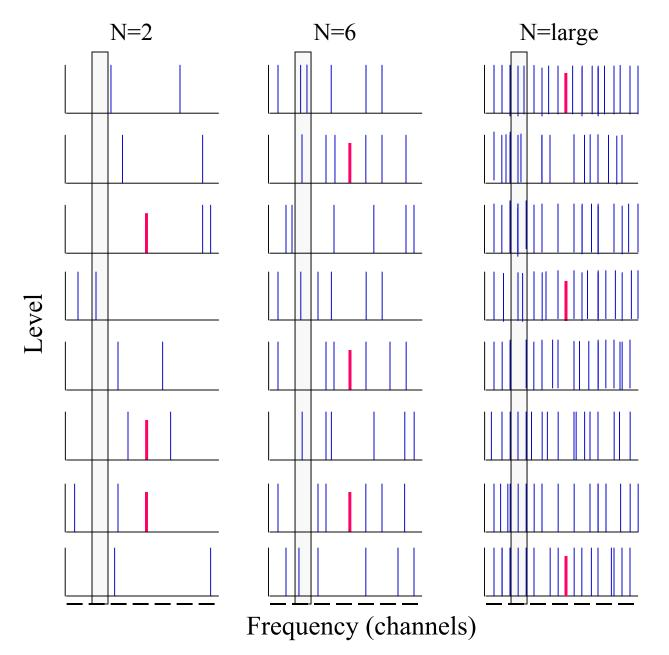
There are large individual differences in thresholds.

The values of  $\alpha_i$  vary across observers, leading to differences in thresholds.

Thresholds depend on N

If observers combine levels at the outputs of different auditory filters, large variations in filter output levels across trials will lead to a RV with a large variance. For very small and very large N, the levels at the output of the auditory filter are relatively less variable.

Change in *N* -- Change in variance for channel *i* 



Basic Results: Rough Predictions of Linear/Summation Model (cont.)

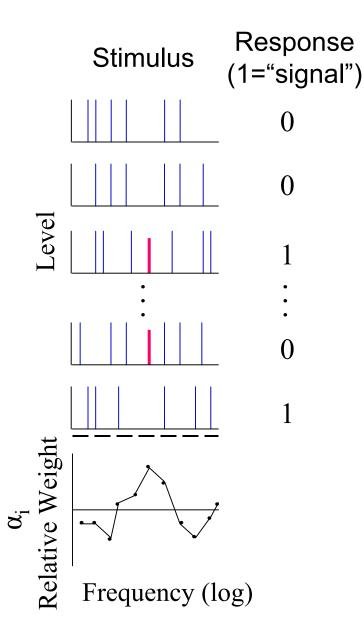
Threshold depends on context – increases in uncertainty tend to increase thresholds

For Example: If the maskers are the same across the two intervals of a 2IFC procedure, thresholds ought to be lower than when the maskers differ. When the maskers are the same, they "cancel" out when the RVs from each interval are differenced.

Practice effects can be obtained across weeks of practice

The linear model provides little help here.

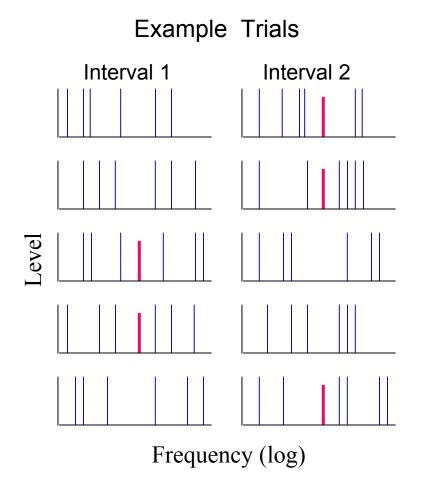
Method for estimating relative weights  $(\alpha_i)$  – trial-by-trial analysis



$$RV = \sum_{i=1}^{M} \alpha_i X_i + \beta$$

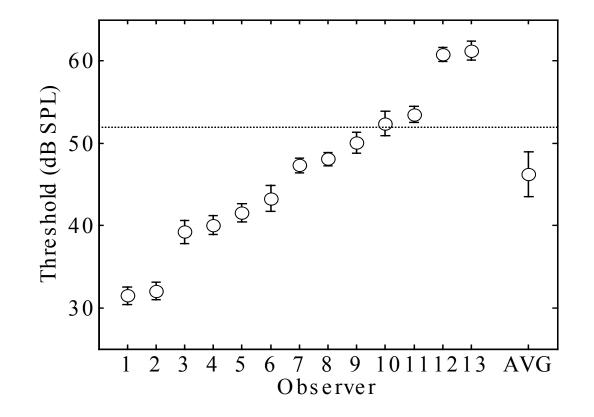
RV: random variableM: number of channelsX: level in dBα: relative weight/contributionβ: bias

# Experiment I: Detect a tone added to Random 6-tone maskers



- -- Two-interval, forced choice
- -- 6 masker components, randomly drawn on each interval
- -- 13 observers

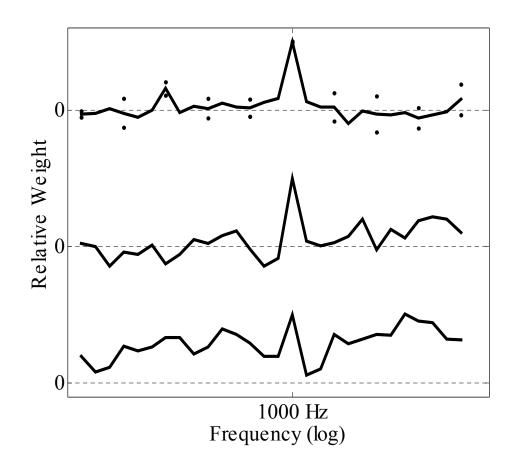
#### **Experiment I: Results**



Wide range of Thresholds ~30 dB range

Most thresholds fall below the "loudness" limit (dashed line)

### Experiment I (cont.) : Relative weights for 3 observers



The relative weights is largest at the signal frequency

Relative weights tend to be larger for higher frequencies than low frequencies (across obs)

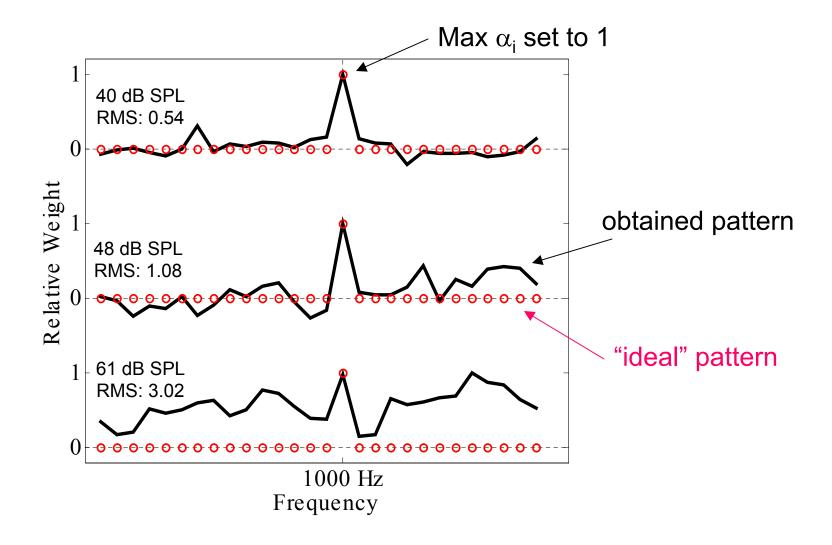
The fits are reasonably good, i.e., the patterns of relative weights is stable

# Does the fitted linear/summation model capture the variation in thresholds across observers?

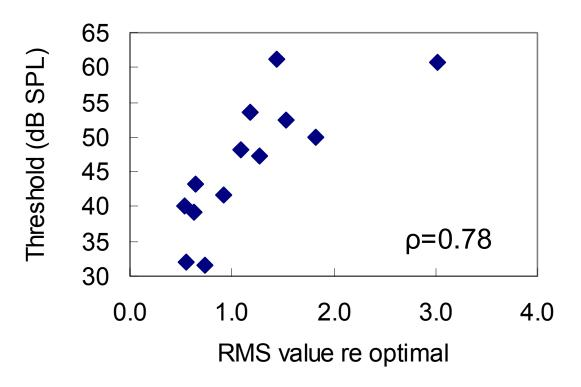
Three-step evaluation.

- 1. Compare weights relative to an "ideal" pattern: a weight of one at the signal frequency and a weight of zero elsewhere.
- 2. Estimate the RMS difference between the obtained weighting patterns and the "predicted" patterns
- 3. Across 13 observers, determine correlation between RMS difference and thresholds.

#### Comparison with "ideal"



#### Threshold vs RMS error

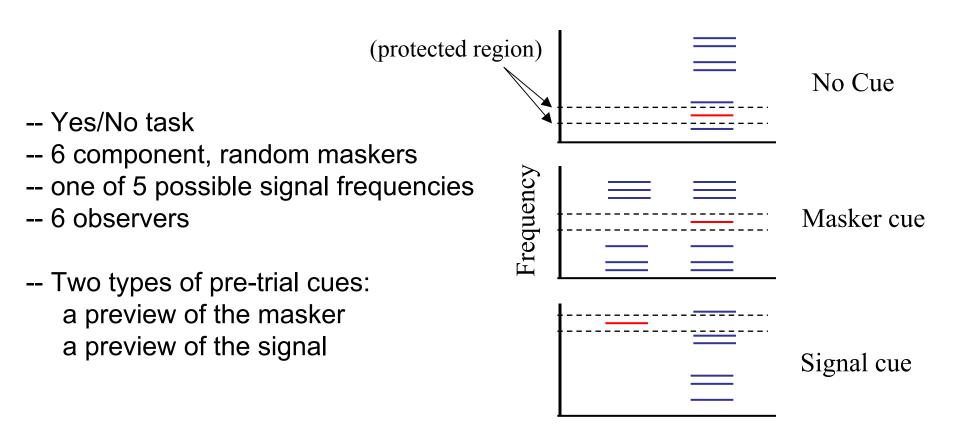


Deviation from "ideal" is correlated with thresholds.

Summary:

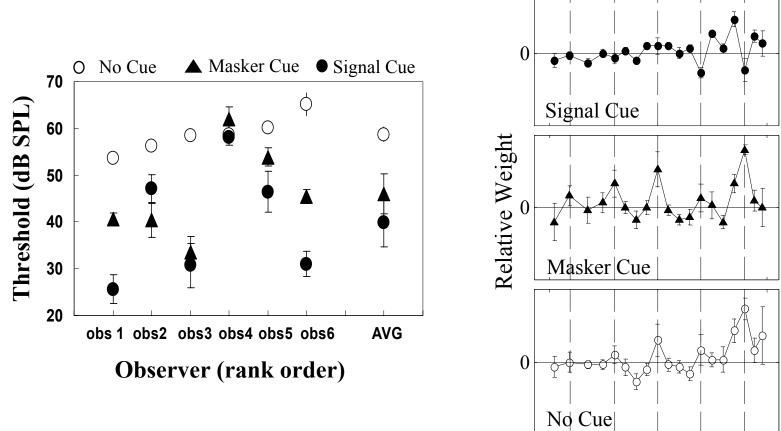
- -- Trial-by-trial responses provide reasonably accurate estimates of the parameters of a linear/summation model
- -- Across observers, the resulting models captures some of the individual differences in thresholds.

Experiment II: Impact of pre-trial cue as a means of reducing uncertainty/thresholds



Time

#### Experiment II (cont.) : Results



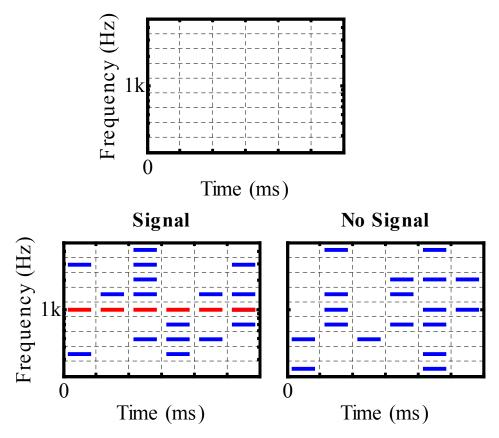
200 1000 5000 Frequency (log)

### Experiment II (cont.) : Summary

Pre-trial cues reduce thresholds.

- -- the masking release associated with a pre-trial cue is not correlated with the no-cue threshold.
- -- The pattern of relative weights is similar for the no-cue and masker-cue conditions.
- -- A preview of the signal allows observers to "attend" to the signal frequency.

Application to perceptual organization – pilot work



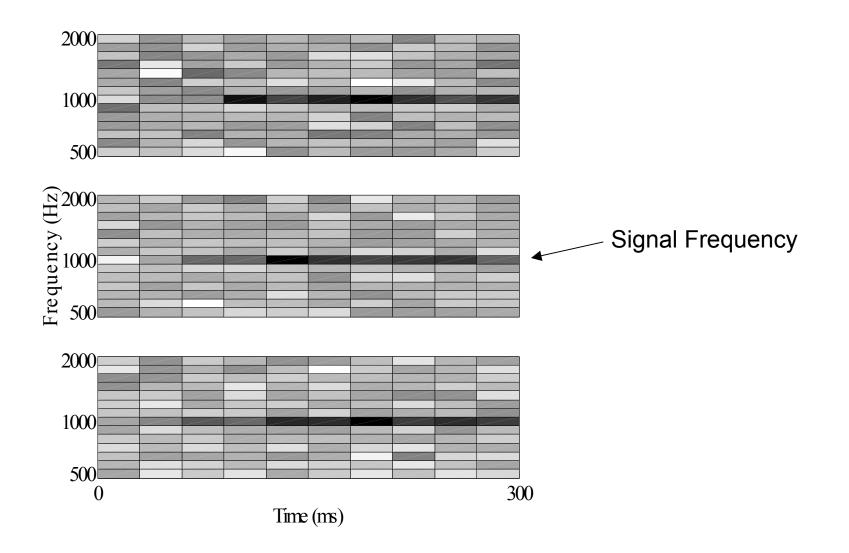
*p*: probability a tone falls in a time X frequency cell

Yes/No trials

As *p* increases, percent correct detection falls

**Analysis**: estimate relative weights for time-frequency cells using responses to no-signal trials.

# Relative weights on a time-frequency grid Results from no-signal trials



# Summary:

A linear "channel" model captures many of the basic phenomena associated with informational masking, and may ultimately prove a useful tool in understanding the perceptual organization of complex sounds.

Two comments / notes of caution:

- It might be argued that the model is assured to succeed there are many degrees of freedom and the parameters are estimated separately for each observer.
- 2. The relative weights are meaningful only if the assumption of linearity is appropriate. Tests of linearity and interactions are rarely provided.